

Owners Wanua

Dual Gauge Pod Install Manual

Universal Fitment

THIS MANUAL IS FOR USE WITH PART NUMBER 63344

Gale Banks Engineering 546 Duggan Avenue • Azusa, CA 91702 (626) 969-9600 • Fax (626) 334-1743

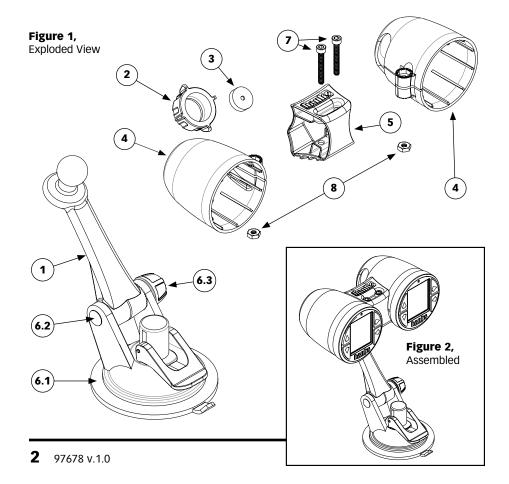
Product Information & Sales: (888) 635-4565 Customer Support: (888) 839-5600 Installation Support: (888) 839-2700

bankspower.com



Section 1General Assembly: 63344

| Item | Description | Part# | Qty |
|------|---|---------|-----|
| 1 | Mounting Arm, 17mm Ball | 63344-3 | 1 |
| 2 | Nut, Thumb, M24x2, Plastic | 63344-4 | 1 |
| 3 | Friction Pad | 63344-5 | 1 |
| 4 | Housing, 52mm Gauge Pod | 63341-1 | 2 |
| 5 | Dual Gauge Pod Connector | 63344-6 | 1 |
| 6 | Mount, Sticky Base, With Banks Lever | 63341-6 | 1 |
| 6.1 | Suction Cup Base | _ | 1 |
| 6.2 | Bolt, Carriage, M4x0.7 X 48mm, Black | _ | 1 |
| 6.3 | Nut, Thumb, M4x0.7 | _ | 1 |
| 7 | Screw, Socket Head Cap, 8-32 X 1-1/8 Zinc | 91927 | 2 |



Dear Customer,

If you have any questions concerning the installation of your Banks Dual Gauge Pod, please call our Technical Service Hotline (888) 839-2700 between 7:00 am and 4:00 pm (PT).

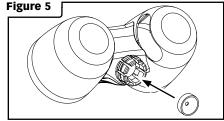
If you have any questions about shipping or billing, please contact our Customer Service Department (888) 839-5600.

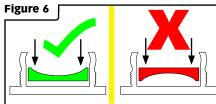
Thank you.

- **1.** Before starting work, familiarize yourself with the installation procedure by reading all of the instructions.
- 2. The exploded views (See Figure 1 & Figure 2) provide only general guidance. Refer to each step and section diagram in this manual for proper instruction.

into the back of the Dual Gauge Pod Connector. See **Figure 5** Make sure the orientation of the friction pad is correct. See **Figure 6**.

3. Insert the rubber friction pad





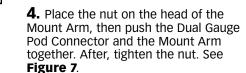
1.0 ASSEMBLY


1. Insert the Nut into the bottom of the Gauge Pod. See **Figure 3**.

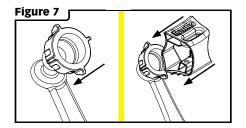
2. Slide the Gauge Pod into the Dual Gauge Pod Connector, and line

up the holes from the top. Now, insert the bolts from the top and tighten down. See **Figure 4**.

Figure 3







Gale Banks Engineering 546 Duggan Avenue • Azusa, CA 91702 (626) 969-9600 • Fax (626) 334-1743

Product Information & Sales: (888) 635-4565

Customer Support: (888) 839-5600 Installation Support: (888) 839-2700

bankspower.com